Guitar Modeling/Effects Processors

VIRTUAL AMPLIFICATION V-AMP 3

Next-Generation Modeling Guitar Amplifier with 480 Virtual Combos and USB Audio Interface

- 4 all-new plus 28 improved amp models multiplied by 15 speaker cabinet simulations give you a total of 480 virtual combos
- USB audio interface included, featuring stereo I/O, optical S/PDIF out, direct monitoring and separate control for phones out
- No-latency guitar-to-PC recording edit and monitor your sound on your V-AMP 3 and record straight to your PC
- Studio quality multi-effects including reverb, chorus, flanger, phaser, rotary, auto-wah, echo, delay, compressor and various effects combinations
- 125 memory locations pre-arranged for many popular styles and embedded in the acclaimed intuitive V-AMP user interface
- Tap-tempo function and many other parameters directly accessible on the unit
- Presence control adjusts a high-frequency filter, simulating the negative feedback of tube amps
- Preamp bypass function allows use as a stereo effects processor without amp modeling
- Stereo Aux input lets you play along to a cue from your PC, CD, MP3 or drum computer for practice, teaching and home-recording applications



Playing along with MP3s on a PC

If a lack of money and floor space is all that's been standing between you and a home recording studio full of badass vintage guitar amps and effects pedals, get ready to love the V-AMP 3. This red rocker comes loaded with 32 amp models, 15 speaker cabinet models and 16 classic effects. But that's only the beginning—you also get the UCA222 USB audio interface and all the software you'll need for no-latency guitar-to-PC recording. In short, the V-AMP3 gives you the power to start recording a molten magnum opus in no time!

Turn your home into a hit factory—in seconds!

Hook the V-AMP3 up to your computer using the included ¼" TRS-to-RCA cable and UCA222 USB interface.
Connect V-AMP3 Phones output with the stereo line inputs of UCA222, and switch its direct monitoring function on.
Then connect the UCA222 USB cable to your computer. You can monitor the signal with the UCA222's headphone jack. (This is also a great way to jam along with the MP3's on your computer).

Any classic you like

The V-AMP 3's 32 amp models are organized into four groups: CLEAN, BLUES, METAL and ROCK. Just twist the dedicated dial to plug into unbelievably authentic simulations of the greatest British and American tube amps from the 1950s to today. You even get models of uncommon—yet renowned—

boutique tube amps! When you select an amp model, a speaker cabinet model is automatically selected. But if you'd prefer a different model, just go to EDIT>CABINETS, then use the BANK UP/DOWN buttons to navigate through all 15 options.

Just like on an actual guitar amp, you've got a three-band EQ, GAIN, REVERB, VOLUME and MASTER VOLUME dials. By holding the TAP button, the TREBLE dial becomes a PRESENCE control. This enables the adjustment of a high-frequency filter that can add or remove a "shimmer" from the V-AMP 3's tone.

Continued on next page





VIRTUAL AMPLIFICATION V-AMP 3

- Balanced stereo Line output can be configured for many recording and live applications
- Adjustable auto-chromatic tuner plus effective global configurations and equalization easily adopts the V-AMP 3 to any situation outside your home studio
- MIDI implementation includes program changes, control changes and SysEx, allowing complete MIDI remote control or automation with your preferred DAW
- High-quality components and exceptionally rugged construction ensure long life
- Conceived and designed by BEHRINGER Germany

Top tone—in full effect

The V-AMP 3 gives you flanger, chorus, compression, delay and 12 other beautiful digital effects to apply to your sound. Adjust the effect's level in the mix via the EFFECTS dial. To adjust effect parameters, you can rhythmically press the TAP button to alter delay times or LFO speeds, or hold down the TAP button and twist the EFFECTS knob to access e.g. feedback or depth. By using a MIDI pedal, such as the BEHRINGER FCB1010, you can access an additional Wah Wah effect. You can adjust the filter characteristic by entering EDIT mode, selecting the DRIVE menu and turning the EFFECTS knob while holding the TAP button.

Presenting the presets

All of these elements have been combined into 125 different presets divided into 25 banks, accessible through the BANK UP/BANK DOWN buttons. Within each bank, you can press buttons A through E to explore its different presets. You can also create and save your own presets. Start by selecting a preset, then making any changes you wish: amp, EQ, effect, etc. The preset LED will begin to flash, indicating that the V-AMP 3 is ready to save your settings. To do this, hold the preset button down for about two seconds. Once the LED stops flashing, you have saved the modified preset.

On top of all this, the V-AMP 3 also features a built-in tuner and noise gate. In essence, it's a Swiss Army Knife for the home recording enthusiast or gigging guitarist who can't seem to settle on one amp.

Stunning in the studio

The V-AMP 3 features several configurations that make it an invaluable asset in the studio. Access the configuration menu by pressing the B and D buttons at the same time. Then use BANK UP and BANK DOWN to select a configuration.

When using headphones, the V-AMP3 will switch into Studio Mode 1 (S1). This stereo mode works well for both monitoring and recording with effects, amp and speaker modeling. It doesn't apply the additional three-band EQ to the signal, but most recording programs have their own EQ.

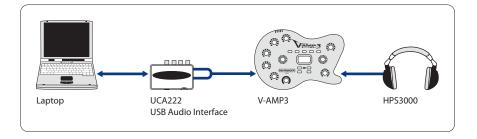
In Studio Mode 2 (S2), the V-AMP 3 sends a signal with amp and speaker simulation, but only the right output has effects. You can either record both left and right outputs to separate tracks, or record the "dry" left output while monitoring the right output.

Stellar on stage

The V-AMP 3 has three live configurations. When performing live with this device, you can either run it to an amp on stage, run directly to the mixing board, or both. Live Mode 1 is the best choice for running the outputs directly to the mixer, because it applies amp and speaker simulation, effects and an additional 3-band EQ.

Use Live Mode 2 to run the V-AMP 3 into the effects return inputs of 2 different guitar amps. This configuration does not feature speaker simulation, allowing the amplifier's natural speaker sound to go unaltered. In this scenario, the amps would be mic'd on stage to get the sound to the house speakers, and having a dedicated monitor would be less important.

Continued on next page



VIRTUAL AMPLIFICATION V-AMP 3

In Live Mode 3, you can send the left output to an amp's effects return for onstage volume, while the right output sends signal to the main mixer for inclusion in the main house mix.

Also note that you can press the TAP key while turning the GAIN knob to adjust the input sensitivity to match the output of your guitar's pickups. If the CLIP LED lights, the input's sensitivity should be reduced.

Veni, MIDI, Vici

The V-AMP 3 comes fully equipped to fit right into a MIDI (Musical Instrument Digital Interface) setup. It can be controlled in real time from a computer, or via a MIDI foot controller during a live performance. Its MIDI connectors are international-standard 5-pin DIN connectors. You will need dedicated MIDI cables (not included).

The MIDI IN jack receives MIDI controller data. It can be adjusted in EDIT mode by pressing the A button and then using the arrow keys. MIDI OUT/THRU sends data to a computer. You can transmit both preset data and parameter changes. Some people even use the V-AMP as a remote control for parameters of their DAW or VST instruments, which is more handy than using the mouse alone. If set to MIDI THRU, the V-AMP 3 does not send its own MIDI information, but passes on the signal received at the MIDI IN connector.

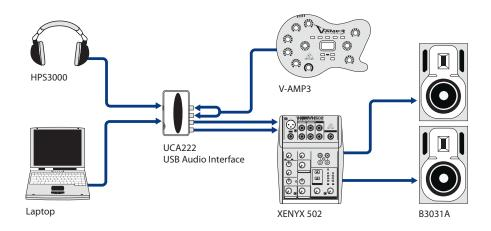
So much sound, so little hassle

It's hard enough finding another virtual guitar amplifier with this much versatility, let alone one as economical as the V-AMP3. This go-anywhere, do-anything wonder will leave you reeling in your own creativity, with cash to spare for other gear you'll need along the way to becoming a sonic titan both live and in your home studio.

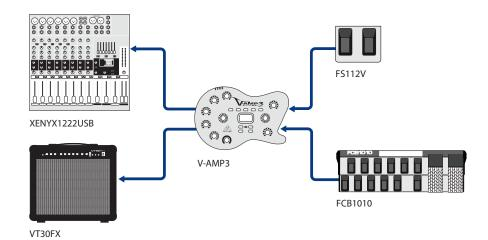
Continued on next page



Computer Recording



Live Setup (Mode 3)



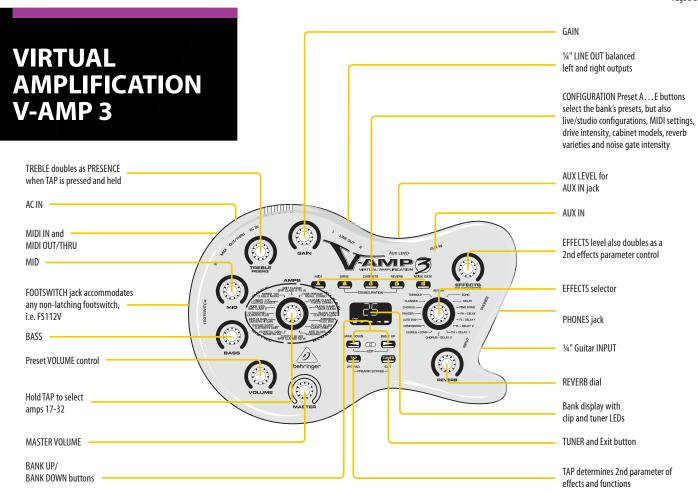
VIRTUAL AMPLIFICATION V-AMP 3

List of Effects

ЕСНО	Delayed and filtered repetition of the input signal.
DELAY	Delays the input signal, with different tempo settings emulating an early reflections room effect on the repetitions producing an echo-like effect.
PING PONG	A delay effect that alternates between the left and right channel/speaker.
PHASER	A second, phase-shifted signal is added to the audio signal, creating a wave-like effect.
FLANGER	Similar to a phaser in the fact that it produces wave-like modulation to the guitar tone.
CHORUS	Adds a slightly modulated off-key element to the original signal.
PHASER & DELAY	Phaser and delay combined.
FLANGER & DELAY	Combines flanger and delay.
CHORUS & DELAY	Combines signal delay with chorus.
COMPRESSOR	Limits the dynamic range of the audio material, increasing sustain and giving notes a crisper quality.
CHORUS & COMP	Combines chorus and compression.
AUTO WAH	Alters a filter frequency automatically depending on the signal's magnitude, giving notes a vowel sound-like quality.
TREMOLO	Volume is continuously modulated up and down to an adjustable tempo.
ROTARY	Simulation of the classic organ effect normally produced by speakers rotating at slow or fast speed inside a speaker cabinet.
NOISE GATE	Removes or reduces noise or other interference by muting the signal during breaks.

REVERB NO.	REVERB TYPE	QUALITY	
1	Tiny Room		
2	Small Room	Classic room simulation featuring various room sizes from bathroom	
3	Medium Room/ Large Room	to cathedral	
4	Ultra Room	Special effect transforming guitar signals into heavenly pad sounds	
5	Small Spring	Simulations of typical spring reverbs	
6	Medium Spring	Simulations of typical spring reverbs	
7	Short Ambience	Simulates the early reflections of a	
8	Long Ambience	reverbless room	

CLEAN		NUMETAL HD	Much like the NUMETAL GAIN, this amp produces an even higher gain sound. The tone controls are most effective
TUBE PREAMP	Tube amps add warmth to all kinds of sounds. By default, this amp model does not use a speaker simulation, and can be used with vocals, but adding a	SAVAGE BEAST	with the gain knob cranked. Half-English, so to speak, this model has extreme power and is therefore highly popular with heavy metal guitarists.
SMALL COMBO	speaker cab produces good clean tones. Based on a small, simple amp originally made for beginners, but it's no "Tender Chump!" With plenty of gain,	CUSTOM HI GAIN	Based on a variation of the BRIT BLUES, modified by a famous eruption-inducing guitarist's technician. Great midrange without the mud!
CLASSIC CLEAN	it rewards you with compression and rich distortion. Shake it up with this model—ideal	BRIT HI GAIN	Modeled after a big, bad stacked British amp renowned for its distorted sounds,
	for the New Wave sound of the 80s that is making a comeback today.	MODERN HI GAIN	but also great on low-gain settings. Another model with post-gain EQ, this amp can easily go from fuzzed-out
TWEED COMBO	A close cousin of the SMALL COMBO model, this super-simplified model will toughen up your tone blow by blow!	NEW! ULTRAZONIC	grunge to laser-guided shredding. New, aggressive, in-your-face hi-gain sound similar to the crunch channel of the BUGERA 333XL. Excellent for detuned, palm-muted, fast rhythm quitar riffs.
of the CLASSIC cutting power famous British You'll believe i	This model gives you the squeaky cleans of the CLASSIC CLEAN, but with the cutting power of one of the most		
	famous British amps of all time. You'll believe in miracles when you hear this "plexi" thing.	ULTIMATE PLUS	Those who find the ULTRAZONIC too tame will find enough gain here for an overdose, and nearly endless sustain.
CALIFORNIA CLEAN	Based on the clean channel of a certain amp sharing a name with a big,	ROCK	·
BLACKTWIN	flat southwestern land form. Modeled after a famous 1960s 2x12 combo amp that was exceptionally loud with low distortion.	NEW! ROCK 59SL	Stands out for its extremely dynamic rock sound, dishing out fat clean tone as well as solid crunch. Here both input channels are bridged for parallel operation.
CUSTOM CLEAN	Simulation of the clean channel from a very expensive boutique amp whose name rhymes with "stumble". Loves compression.	BRIT CLASS A	Simulation of an iconic double-wide British amp that helped a quartet of longhairs cause mass panic in the 1960s
BLUES AMERICAN	Based on a timeless 60s 4x10 combo	NEW! HI BRIT 100	Modeled after a custom high-watt amp that'll have your audience wondering, "How do you think he does it?"
FUZZ BOX	originally intended as a bass amp but embraced by electric blues rockers. Not based on an amp, but a distortion box that debuted in the 60s and provided "big fuzz" for 90s grunge bands.	CUSTOM CLASS A	Simulates an amp sharing a name with an obese Asian deity. Renowned for its warm sound combined with irresistible tube distortion. Although the original amp does not have a mid
DELUXE BLUES	A synthesis of the AMERICAN and the BLACK TWIN, giving you a greater EQ range.	NEW! AMBER 120	control, we have given the capability of suiting the midrange to your taste. Based on an amp that brings citrus-laden goodness to mind. Perfect for vintage distortion freaks. If you crank the gain, the preamp tone controls greatly influence the sound.
V-AMP DRIVE This simulation is based on a modern high-gain lead amp tha make you wanna boogie. This pi a smooth and precise tone with	This simulation is based on a more modern high-gain lead amp that'll make you wanna boogie. This produces		
	a smooth and precise tone with plenty of drive, making it ideal for lead	CLASS A NORM	This amp is characterized by its mild distortion and sounds almost like hi-fi. If there's any match for this amp, we
BRIT BLUES	Based on an amp that was considered the "cream" of the crop in the psychedelic 60s. Try it with a 2 x 12" speaker simulation.	BRIT CLASSIC	ain't found it! Based on the second channel of our 59SL amp model, this one provides a slightly darker range of clean and
V-CRUNCH	ldeal for modern blues or jazz. Its sound is subtle, but crunchy and dynamic.	BRITISH CLASS A	crunch sounds. Unlike the BRIT CLASS A, this amp had
CUSTOM BLUES	Like the BRIT BLUES, but capable of a thick boutique distortion tone when the GAIN is cranked!	only one 12" speaker and produ warmer sound. Tip: to make thi simulation sound as authentic possible, leave the BASS and M controls in middle position and the TREBLE control only.	only one 12" speaker and produced a warmer sound. Tip: to make this simulation sound as authentic as possible, leave the BASS and MID
BRIT CLASSIC 50 W	50 W blues breaker sibling of our Brit Classic model with extensively widened sound range.		controls in middle position and adjust the TREBLE control only.
METAL		PREAMP BYPASS	In this setting, no amp simulation is selected. This makes it possible,
NUMETAL GAIN	Based on a 90s amp also bearing that big, flat southwestern name, featuring a post-gain tone control for ultra-customized distortion.		for example, to play through an external guitar preamp and only use the effects or the speaker simulation. To activate the PREAMP BYPASS, press TAP and TUNER simultaneously.



Specifications

Audio Inputs	
INSTRUMENT INPUT	1/4" TS connector, unbalanced
Input impedence	1 Mohms
Max. input level	+9 dBu
AUX IN STEREO	1/4" TRS stereo connector
Input impedence	15 kohms
Audio Outputs	
Audio Outputs Analog Line Outputs L/R	¼" TRS connector, balanced
· ·	¼" TRS connector, balanced 2.2 kohms
Analog Line Outputs L/R	
Analog Line Outputs L/R Output impedance	2.2 kohms

THRU	
Digital Signal Processing	
Converter	24-bit delta-sigma, 64/128 x oversampling
Dynamics A/D	104 dB @ preamp Bypass
Dynamics D/A	92 dB
Sample rate	31.250 kHz
DSP	100 Mips
Delay time	max. 1,933 msecs.
Latency (Line In to Line Out)	approx. 5 msecs.
Display	
Туре	2-digit 7 segment LED display

5-pin DIN connector IN, OUT/

Power Supply	
Mains voltage	
USA/Canada	120 V∼, 60 Hz
UK/Australia	240 V~, 50 Hz
Europe	230 V~, 50 Hz
China/Korea	220 V~, 50/60 Hz
Japan	100 V∼, 50/60 Hz
Power consumption	13 W
Mains connection	external power supply unit
Dimensions/Weight	
Dimensions (H x W x D)	3 x 7 x 10.62" 78 x 180 x 270 mm
Weight	approx. 1.76 lbs approx. 0.8 kg

Please note these specifications are preliminary and conceptual in nature, and as such are subject to change as product development progresses. This information is supplied for market research purposes only and is not to be made public in any manner. This document is solely the property of The MUSIC Group, or one of its subsidiaries, and must be surrendered upon request of the owner.

For service, support or more information contact the BEHRINGER location nearest you:

EuropeMUSIC Group Services UK
Tel: +44 156 273 2290
Email: CARE@music-group.com

USA/Canada MUSIC Group Services NV Inc. Tel: +1 702 800 8290 Email: CARE@music-group.com

Type

Japan MUSIC Group Services JP K.K. Tel.: +81 3 6231 0454 Email: CARE@music-group.com

Technical specifications and appearances are subject to change without notice and accuracy is not guaranteed. BEHRINGER is part of the MUSIC Group (music-group.com). All trademarks are the property of their respective owners. MUSIC Group accepts no liability for any loss which may be suffered by any person who relies either wholly or in part upon any description, photograph or statement contained herein. Colors and specifications may vary from actual product. MUSIC Group products are sold through authorized fullfillers and resellers only. Fullfillers and resellers are not agents of MUSIC Group and have absolutely no authority to bind MUSIC Group by any express or implied undertaking or representation. This manual is copyrighted. No part of this manual may be reproduced or transmitted in any form or by any means, electronic or mechanical, including photocopying and recording of any kind, for any purpose, without the express written permission of MUSIC Group IP Ltd. ALL RIGHTS RESERVED. © 2012 MUSIC Group IP Ltd. Trident Chambers, Wickhams Cay, P.O. Box 146, Road Town, Tortola, British Virgin Islands.

